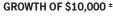
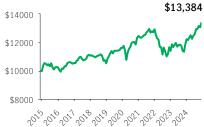
Manulife Simplicity Moderate Portfolio GIF

Series 1 - 100% · Performance as at November 30, 2024 · Holdings as at October 31, 2024

GIF ENCORE





OVERVIEW

Inception Date: January 1, 1999

Asset Class:

Canadian Fixed Income Balanced

Net Assets: \$29.7 million

Risk: Low to Medium

Fund Status: SWO *
Management Fee: 1.90%

Management Expense Ratio¹: 3.08%

AWARDS

Low

FUNDGRADE A^{+®} ACHIEVED FOR THE YEAR 2023

Fund Manager: Manulife

Portfolio Managers: James Robertson

FUND CODES

Sales option	Fund code	Fund Status
FE	MGE428	SWO
BE	MGE528	SWO

INVESTMENT OBJECTIVE

The Portfolio aims to generate income and to provide long-term growth consistent with preservation of capital. It is a strategic asset allocation portfolio. It invests its assets in other mutual funds (the "Underlying Funds"), focusing on Canadian fixed income and money market funds, with a portion in Canadian equity funds. The Portfolio may also invest in foreign equity funds within permitted ranges. The portfolio advisor may move up to 25% of the net assets of the Portfolio into cash if it feels that market conditions warrant it.

CALENDAR RETURNS ** %

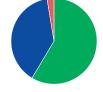
2015	2016	2017	2018	2019	2020	2021	2022	2023
2.65	2.97	4.94	-4.88	10.30	7.26	3.77	-11.76	7.20

COMPOUND RETURNS ** %

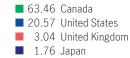
1 mth	3 mths	6 mths	YTD	1 yr	3 yrs	5 yrs	10 yrs	Incept.
2.39	3.34	7.23	9.48	12.72	1.72	2.89	2.96	2.96

GEOGRAPHIC ALLOCATION %

ASSET ALLOCATION %











SECTOR ALLOCATION %





6.06 Materials6.01 Health care

UNDERLYING FUND HOLDINGS %

Manulife Canadian Investment Fund

■ 5.12 Communication serv.

4.06 Consumer staples
2.24 Real Estate

3.96

FIXED INCOME ALLOCATION %

U.S. Corporate Bonds

Canadian investment grade bonds	18.12	Manulife Canadian Bond Fund	28.53
Canadian provincial bonds	17.62	Manulife Canadian Universe Bond Fund	9.01
Canadian government bonds	17.23	Manulife Core Plus Bond Fund	5.50
Canadian Corporate Bonds	13.29	Manulife Smart Short-Term Bond ETF	5.12
Floating rate bank loans	10.91	Manulife Corporate Bond Fund	5.02
U.S. high yield bonds	4.37	Manulife Strategic Income Fund	4.97
U.S. investment grade bonds	3.17	Manulife Multifactor Canadian Large Cap	4.13
U.S. government bonds	2.32	Manulife Global Listed Infrastructure Fund	4.00
International government bonds	2.02	Manulife U.S. All Cap Equity Fund	3.97

1.88

Source for all data: Transmission Media, as at November 30, 2024. ±For illustration purposes only. *Open to switches-in only ¹ Estimated MER for the current year. **Additional fees apply to the IncomePlus and EstatePlus guarantee options and are paid annually out of the Contract. These fees are not reflected in the performance.

Any amount that is allocated to a segregated fund is invested at the risk of the contractholder and may increase or decrease in value. Returns shown are after the MER has been deducted. Performance histories are not indicative of future performance. The Growth of \$10,000 chart shown is used only to illustrate the effects of the compound growth rate and is not intended to reflect future values of the segregated fund. For information on guarantees, fees and expenses that may apply to segregated funds, please read the Information Folder, Contract and Fund Facts of the segregated funds. The FundGrade A+® rating is used with permission from Fundata Canada Inc., all rights reserved. Fundata is a leading provider of market and investment funds data to the Canadian financial services industry and business media. The Fund-Grade A+® rating identifies funds that have consistently demonstrated the best risk-adjusted returns throughout an entire calendar year. For more information on the rating system, please visit www.Fundata.com/ProductsServices/FundGrade.aspx. The Manufacturers Life Insurance Company (Manulife) is the issuer of Manulife segregated fund contracts and the guarantor of any guarantee provisions therein. Manulife Investment Management is a trade name of Manulife. Manulife, Stylized M Design, and Manulife Investment Management & Design are trademarks of The Manufacturers Life Insurance Company and are used by it, and its affiliates under license.